Egg box upcycling activity

Making Incredible insects





You will need

- **Egg box**
- **Card**
- Scissors
- Paint or colouring pens
- **Glue**

Step one

Find an egg box



Step two

Cut the lid off your egg box and keep the bottom



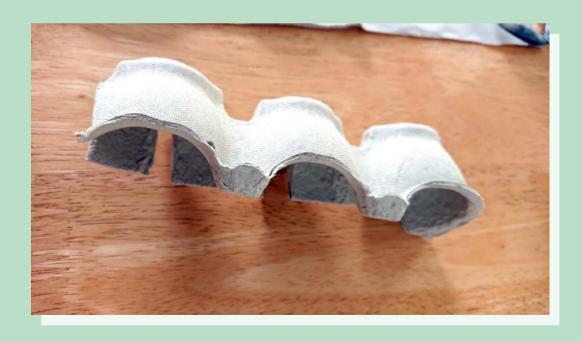
Step three

Cut the bottom of your egg box in half



Step four

Carefully trim your egg box so it sits flat on the table





Step five


Decorate your egg box as an insect – for example, a caterpillar or bumble bee






Step six

Cut two lengths of card, fold down the ends and stick them onto the front of your insect to make antennae







Step seven

Draw or stick the eyes onto your insect and it's complete



You've made an incredible insect!

